
Studio Aluminum Patio Door

Novatech



STUDIO Simplicity at Its Best

Simple and efficient, the Studio aluminum patio door exceeds industry standards for performance. Ideal for high-rise projects, this door is built to withstand the harsh weather and wind loads at the top. Essentially, Studio is a flexible aluminum patio door system, tailored for architectural applications with extensive customization options such as colour, sill finishes, glass, hardware, and more.

Studio aluminum patio door, 71 in × 79½ in (1,80 m × 2,01 m) shown in typical window wall installation.



Specifications

Materials

All aluminum door utilizing *pour-and-debridge* dual thermal break technology and double-seal weatherstripping.

Standard aluminum Jamb and head covers and aluminum sill cover.

Frame depth 4 %16"

Glazing Options

Tempered 1" insulated glass units

Double glazed, Low-E: 272 / Clear 90% argon gas fill. U-value 0.37, SHGC 0.33

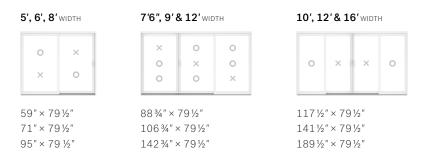
Double glazed, Low-E: 366 / Clear 90% argon gas fill. U-value 0.36, SHGC 0.22

Double glazed, Low-E: 366 / i89 90% argon gas fill. U-value 0.31, SHGC 0.22


Triple glazed, Low-E: 272 / 272 / Clear 90% argon gas fill. U-value 0.30, SHGC 0.27

Standard Sizes

✗ OPENING PANEL ● FIXED PANEL (EXTERIOR VIEW)



Custom sizes available tested up to 9 foot tall.



Options Pricing available on request.

Sidelites and transoms	Head and Foot lock			
Grids	Multiple threshold options for desired water performance			
Triple glazing	Multiple interlock and rail options for various structural			
Color tinted and reflective glass	performance needs ranging from LC-40 to CW-60			
Keyed lock and keyed alike	Interior and exterior extension			
Double-point locking mechanism	Nailing fin and Stucco flange (2 in 1)			
Security bar				

Performance

Testing conducted in accordance with AAMA/WDMA/CSA 101/I.S.2/A440-17 and CSA A440S1-19

Performance Rating	Tested Size	Configuration	Reinforcement Option	Air	Water	Design Pressure
LC-PG40	94¾"×94½"	OX / XO	Standard Interlocks	A3	510 Pa (10.6 psf)	±1920 Pa (±40 psf)
LC-PG50	94¾"×94½"	OX / XO	Steel Reinforced Interlocks	A3	510 Pa (10.6 psf)	±2400 Pa (±50 psf)
LC-PG60	94¾"×94½"	OX / XO	Aluminum Stiffener at Interlock / Reinforced Lock Stile	A3	510 Pa (10.6 psf)	±2880 Pa (±60 psf)
CW-PG60	94¾"×94½"	OX / XO	Aluminum Stiffener at Interlock / Reinforced Lock Stile	A3	510 Pa (10.6 psf)	±2880 Pa (±60 psf)
AW-PG40	122"×95½"	OX / XO	Aluminum Stiffener at Interlock / Reinforced Lock Stile	Pass	480 Pa (10 psf)	±1920 Pa (±40 psf)

20-Year Limited Warranty See the detailed warranty on our website.

Novatech