# Novatech®

### **Urbania & Loft** Aluminum Patio Doors





# Urbania & Loft Aluminum Patio Doors

Courage changes everything. That's why our engineers dared to challenge the status quo and set out to reinvent the aluminum patio door. **Offering unparalleled performance and a panoramic view in two or four panel configurations**, Urbania and Loft products will turn your living space into a memorable gathering spot for family and friends where you'll feel at home.

### **Inifinite Design Possibilities**

Urbania & Loft are available in three configurations that are trendy, functional and visually striking both inside and out. Combined with our sidelite and transom system, the possibilities are endless when creating impressively large custom window walls.

### **Effortless Opening and Closing**

Tandem wheels and the available lift & slide mechanism make sliding oversized panels frictionless. Each detail was designed to make the panels light and their opening and closing simple and enjoyable.

### **Better Thermal Performance**

Composite thermal barriers and an innovative sealing system are brought together to offer the highest performance ratings in their categories.

### Aluminum's Undeniable Durability

Aluminum's resistance to heat, cold and corrosion, as well as its superior durability make it the best choice for a long-lasting, sturdy, maintenance-free product, especially for dark painted doors.

### **Enhanced Security**

Urbania & Loft doors are engineered to withstand wind loads and the toughest climates. Built with standard multipoint locking mechanisms, these doors will give you the peace of mind you deserve.

- 1. Contemporary-style handle
- 2. 3" sash width for a maximized window surface
- 3. Black warm edge spacer
- 4. Thermally broken aluminum frame and sash
- 5. Clean and simple design and finish

#### NEW

6. Black anodized or clear anodized aluminum sill

2



# Think Bigger!

### Loft — Lift & Slide Patio Door

For new construction and renovation projects alike, improve your view and let more light in thanks to the Loft door's oversized glass panels. Its lift & slide mecanism makes it possible to build sizable patio doors using only two panels, for an impressive and uncluttered view.

# Lift & Slide

Pivot the sleek, contemporary-style handle to release the three-point locking mechanism and raise the Loft door onto its wheels. Free from the friction of the gaskets and seals, **the large panel** weighing up to 300 lb | 136 kg glides quietly and effortlessly, using just one hand.





# The Perfect Frame for a Perfect View

### Urbania Panoramic

Urbania's new center opening configuration creates a very large glass surface for a prestigious look. Available up to 16 feet (4.81 m) wide and 8 feet (2.42 m) high, this configuration boasts the largest opening of our product line, making Urbania the ultimate choice for seamlessly integrating exterior and interior living spaces.







# A Highly Versatile System

With their asymmetrical configuration, sidelites and transoms, the Urbania and Loft product line is a flexible and modular fenestration system that will give you the freedom to accomplish your most impressive projects.



Available in Revit Format. Download the specifications package from our <u>Professionnals</u> page.



#### Asymmetrical Configuration

Combining an impressively wide fixed sash with the ease of operation of a smaller and lighter sliding door, this configuration fits perfectly with today's trends in home fenestration and bring the "wow" factor.



#### **Sidelites and Transoms**

Our framing system allows the addition of very large transoms and sidelites to create glass walls that are as astonishing as they are efficient. 701/ "(2010 mm)

79½" (2019mm)

### Urbania — Sliding Patio Door

Two Panels		
+		+

Available left- or right-handed



UFIQUE

HEIGHT

8′

9'

10'

HEIGHT	79½° (2019mm)	81 (2057 mm)	95½ (2426mm)	107 ½ (2730 mm)
WIDTH				
5′	_	—	59½″(1511mm)	_
6′	71½″(1816mm)	70½″(1791mm)	71½″(1816mm)	71½″(1816mm)
8′	95½″(2426mm)	94½″ (2400 mm)	95½" (2426mm)	95½″(2426mm)
9′	107″(2718mm)	107″(2718mm)	107 " (2718 mm)	_

107½" (2730mm)

95½" (2426 mm)

91 "(2057 mm)

81" (2057 mm)

Asymmetrical
Two Panels



Available left- or right-handed



WIDTH				
7'	83½"(2121mm)	82½" (2096mm)	83½″(2121mm)	83½"(2121mm)
8′	95¼″(2419mm)	94¾″ (2407 mm)	95¼″(2419mm)	95¼″(2419mm)
9′	107¼″ (2724mm)	106¾″(2711mm)	107¼″(2724mm)	107¼″(2724mm)
10′	119¼″ (3029mm)	118¾″(3016mm)	119¼″(3029mm)	119¼″ (3029mm)

Pano	oram	nic
-	_	

Four Panels

+ +

Center opening

	HEIGHT	79½" (2019mm)	81″(2057mm)	95½" (2426mm)	107½"(2730mm)
C	WIDTH				
	10′	—	—	117¾″(2982mm)	—
	12'	141 5/16 " (3 590 mm)	139 1⁄16 " (3 542 mm)	141 <sup>5</sup> /16 " (3 590 mm)	141 <sup>5</sup> /16 " (3 590 mm)
	16′	189%"(4810mm)	187 5/16 ″ (4 758 mm)	189¾″(4810mm)	189¾″(4810mm)

94 ¾ " (2 407 mm)

106¾"(2711mm)

118¾" (3016mm)

### Loft — Lift & Slide Patio Door

Two Panels	× o	HEIGHT	79½″(2019mm)	81″(2057mm)	95½" (2426mm)	107½"(2730mm)
	0 ×	WIDTH				
		6′	71½″(1816mm)	70½″(1791mm)	71½″(1816mm)	71½″(1816mm)
vailable left- r right-handed		8′	95½" (2426mm)	94½" (2400 mm)	95½" (2426mm)	95½" (2426mm)
i nght handed		9′	107 " (2718 mm)	107 " (2718 mm)	107 " (2718 mm)	107 " (2718 mm)
		10′	119″(3022mm)	119 ″ (3 022 mm)	119 " (3 022 mm)	119"(3022mm)
		12′	143 " (3632 mm)	143″(3632mm)	143″(3632mm)	_
symmetrical		HEIGHT	79½″(2019mm)	81″(2057mm)	95½" (2426mm)	107½" (2730mm)
wo Panels	I × O	WIDTH				
		7′	83½" (2121 mm)	82½″(2096mm)	83½" (2121mm)	83½" (2121 mm)

95¼″(2419mm)

107¼" (2724mm)

119¼" (3029mm)

Available leftor right-handed

novatechgroup.com	9
-------------------	---

95¼" (2419mm)

107¼" (2724mm)


119¼" (3029mm)

95¼″(2419mm)

107¼" (2724mm)

119¼" (3029mm)

### Options





\* Corrosion protection not available for the Brushed Nickel finish.

White

Other Options

#### **Configuration Options**





Custom colors on demand 1¼" triple-pane insulated glass with Low E glass\* 1¼" triple-pane insulated glass with dual Low E glass\*

#### **Accessory Options**

Grids\* Keyed lock (Urbania) Stainless steel corrosion-resistant double-point locking mecanism (Urbania) Ultra-resistant Robusto screen

Double-point mortise (Standard)

Brushed

Nickel\*

(Option)


Keyed lock option available

Black

\* Options only available for some door configurations.

#### Installation Options

Frame width: 6", 71/4", 8" or 91/4" Nailing fin (width behind nailing fin: 4 % or 6 % or 6 % or 7 Aluminum brick moulding Aluminum interior drywall moulding Aluminum sill extension



### Specifications

-				ENERGY STAR
formance	Insulated glass	1" double-pane with one Low E glass surf. 3, 3mm	1" double-pane with 272 Low E glass surf. 2, 3mm (Option)	1¼" triple-pane with one Low E glass surf. 5, 3mm (Option)*
		*	*	*
	Function	Captures the heat from solar rays, repels the cold and keeps heat inside.	Repels the solar heat and keeps heat and cooling inside.	Captures the heat from solar rays, repels the cold and keeps heat inside
	U Value ** W/m <sup>2</sup> K	1.87	1.82	1.48
	BTU/(hr °F ft²)	0.33	0.32	0.26
	Energy Rating ***	31	17	37

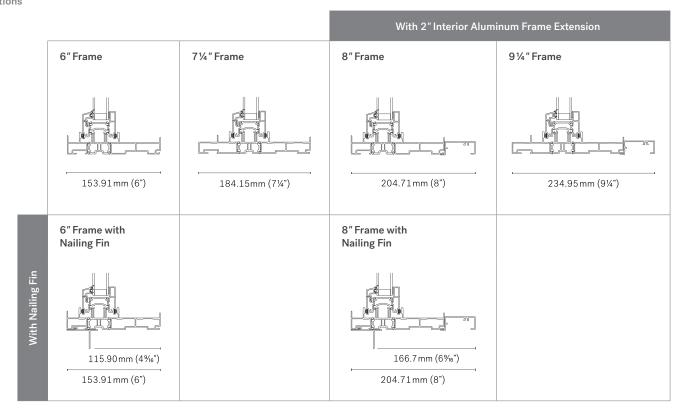
\* Options only available for 8' × 8' doors or smaller.

Air: A3 Water: DP 50 (360 Pa) Global: LC 40 without reinforcement, CW 50 with reinforcement (Option) Condensation Resistance Index: I = 53 Reference: 95½"×95½" door (OX/XO) Harmonized standards — AAMA/WDMA/CSA101/I.S.2/A440-11

#### Noise Reduction:

4 mm + 4 mm Insulated Glass: STC 31, OITC 23 4 mm + 6 mm Insulated Glass (Option): STC 35, OITC 28

Frame Configurations Multiple configurations to simplify installation for various wall depths.



\*\* The U Value is the insulated glass' capacity to resist heat transfer. The lower this value, the better the window insulates.

\*\*\* The Energy Rating balances a product's U Value with its solar heat gain and airtightness. A higher value indicates a more energy efficient product.

### Consider Also Your Front Door!



## Discover the High Performance Door

**The Novatech High Performance System** features best-in-class insulation to ensure indoor comfort, superior energy performance and exceptional soundproofing. Its components are designed for durability and peace of mind, letting you rest easy for years to come.

novatechgroup.com/high-performance-system





20-year limited warranty. See the detailed warranty on our website.

The information in this brochure is current as of the date of publication but is subject to change.

**Novatech**<sup>•</sup> For more information, visit novatechgroup.com

